Storage and transportation instructions for SPORTident stations series 7 & 8


- Switch off the stations into standby-mode, use the instruction card Service/OFF
- Place the stations one next to the other in different directions and never the holes at the same direction

right way

Example of right way of storage (holes at different direction)



Example of right way of transportation (holes not at the same direction)







wrong way

Example of wrong way of storage (holes at the same direction)



Example for wrong way of transport (holes at the same direction)







www.sportident.com